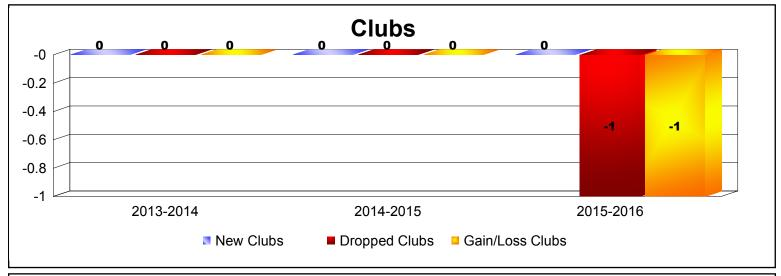
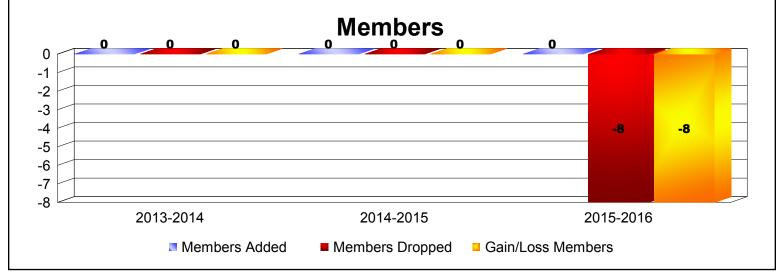
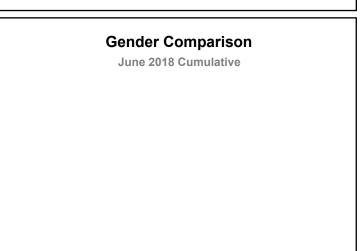
Year	New Clubs	Dropped Clubs	Gain/ Loss Clubs	New Members	Charter Members	Reinstate Members	Transfer Members	Total Member Added	Total Members Dropped	Gain/ Loss Members
2013-2014	0	0	0	0	0	0	0	0	0	0
2014-2015	0	0	0	0	0	0	0	0	0	0
2015-2016	0	-1	-1	0	0	0	0	0	-8	-8
Average	0	0	0	0	0	0	0	0	-3	-3



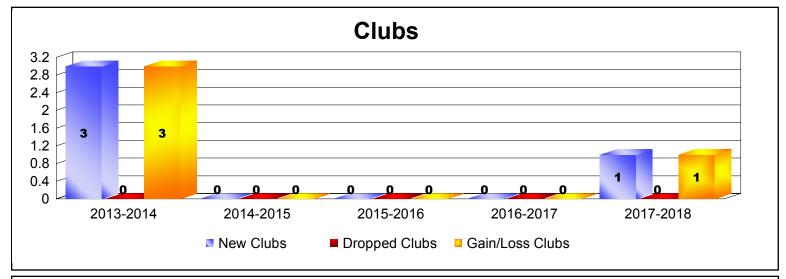


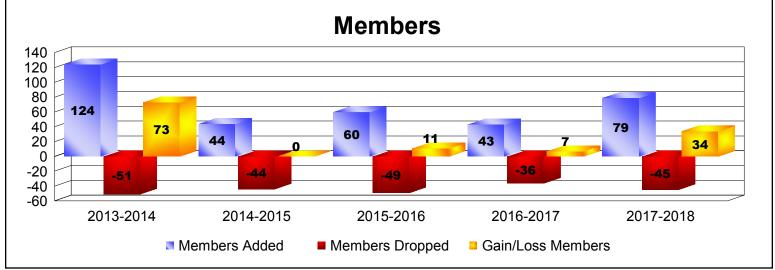


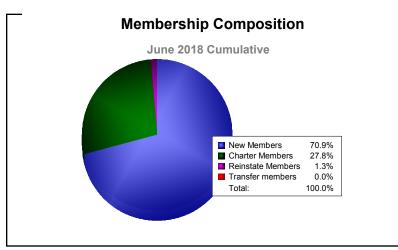


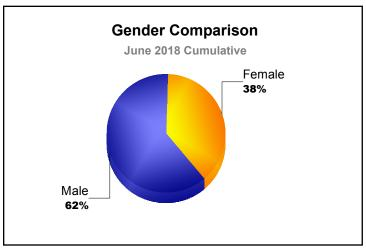
MBR0065 Page 1 of 6 8/27/2018 9:26:16AM

Year	New Clubs	Dropped Clubs	Gain/ Loss Clubs	New Members	Charter Members	Reinstate Members	Transfer Members	Total Member Added	Total Members Dropped	Gain/ Loss Members
2013-2014	3	0	3	57	67	0	0	124	-51	73
2014-2015	0	0	0	40	0	1	3	44	-44	0
2015-2016	0	0	0	59	0	0	1	60	-49	11
2016-2017	0	0	0	42	0	0	1	43	-36	7
2017-2018	1	0	1	56	22	1	0	79	-45	34
Average	1	0	1	51	18	0	1	70	-45	25



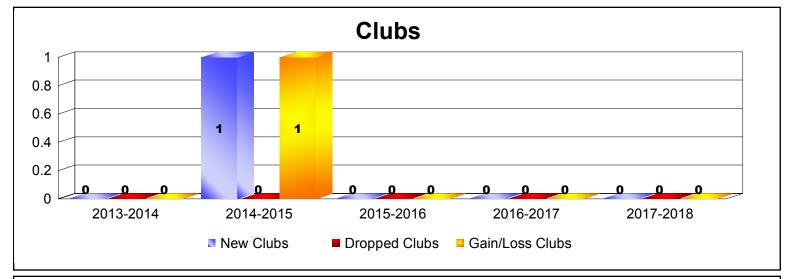


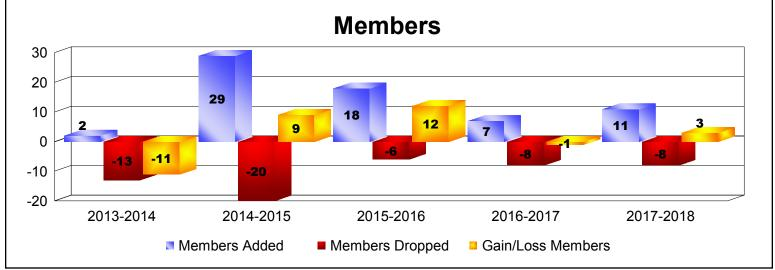


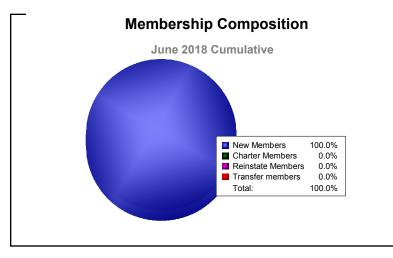


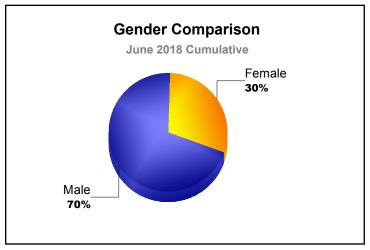
MBR0065 Page 2 of 6 8/27/2018 9:26:16AM

Year	New Clubs	Dropped Clubs	Gain/ Loss Clubs	New Members	Charter Members	Reinstate Members	Transfer Members	Total Member Added	Total Members Dropped	Gain/ Loss Members
2013-2014	0	0	0	1	0	0	1	2	-13	-11
2014-2015	1	0	1	4	20	5	0	29	-20	9
2015-2016	0	0	0	18	0	0	0	18	-6	12
2016-2017	0	0	0	5	0	1	1	7	-8	-1
2017-2018	0	0	0	11	0	0	0	11	-8	3
Average	0	0	0	8	4	1	0	13	-11	2



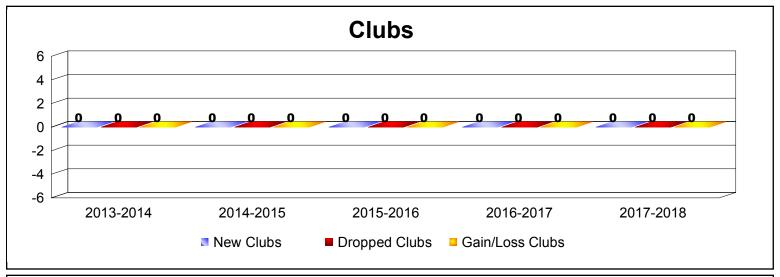


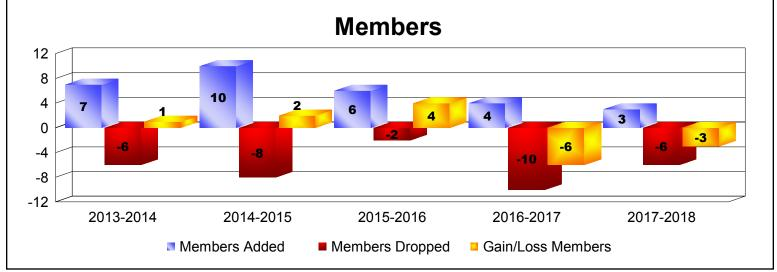


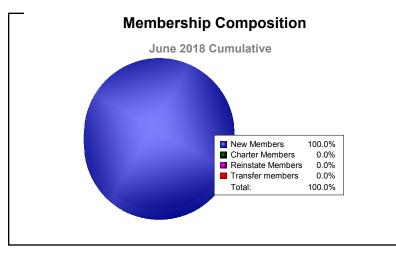


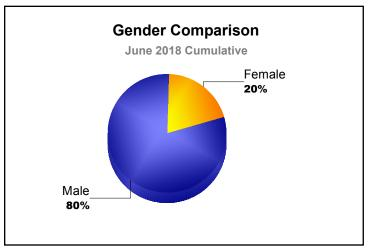
MBR0065 Page 3 of 6 8/27/2018 9:26:16AM

Year	New Clubs	Dropped Clubs	Gain/ Loss Clubs	New Members	Charter Members	Reinstate Members	Transfer Members	Total Member Added	Total Members Dropped	Gain/ Loss Members
2013-2014	0	0	0	7	0	0	0	7	-6	1
2014-2015	0	0	0	9	0	1	0	10	-8	2
2015-2016	0	0	0	6	0	0	0	6	-2	4
2016-2017	0	0	0	4	0	0	0	4	-10	-6
2017-2018	0	0	0	3	0	0	0	3	-6	-3
Average	0	0	0	6	0	0	0	6	-6	0



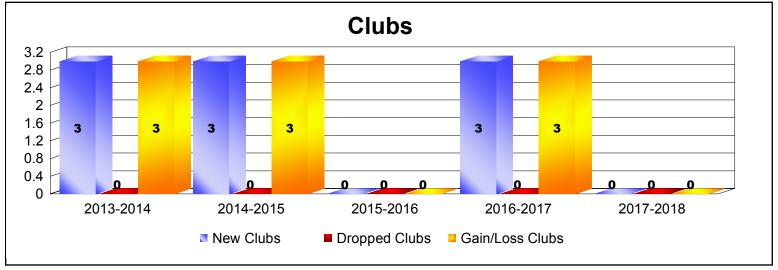


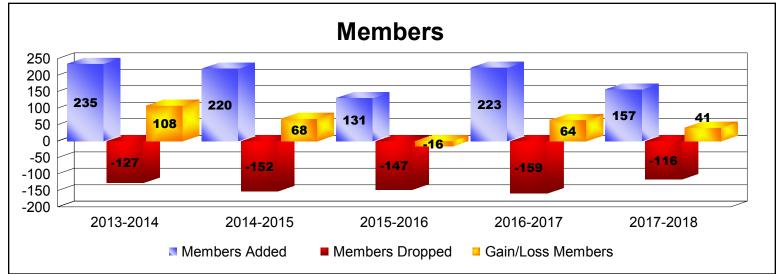


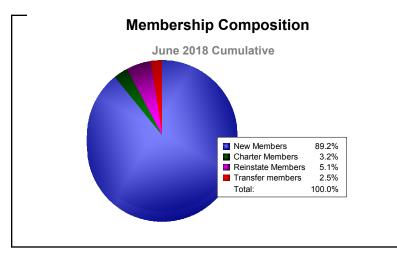


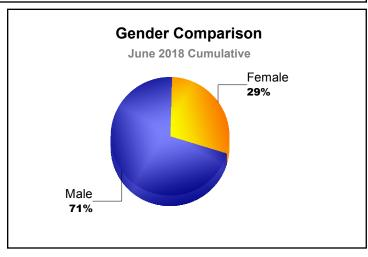
MBR0065 Page 4 of 6 8/27/2018 9:26:16AM

Year	New Clubs	Dropped Clubs	Gain/ Loss Clubs	New Members	Charter Members	Reinstate Members	Transfer Members	Total Member Added	Total Members Dropped	Gain/ Loss Members
2013-2014	3	0	3	167	61	1	6	235	-127	108
2014-2015	3	0	3	137	73	2	8	220	-152	68
2015-2016	0	0	0	122	0	3	6	131	-147	-16
2016-2017	3	0	3	147	67	6	3	223	-159	64
2017-2018	0	0	0	140	5	8	4	157	-116	41
Average	2	0	2	143	41	4	5	193	-140	53





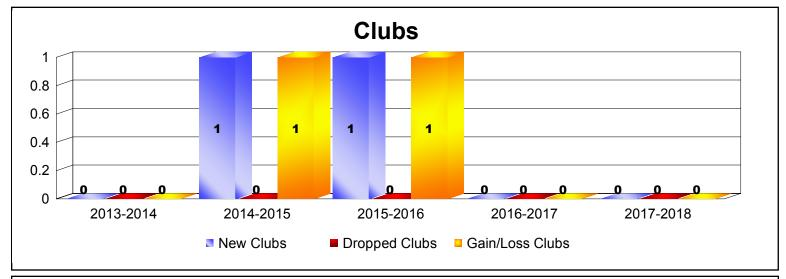


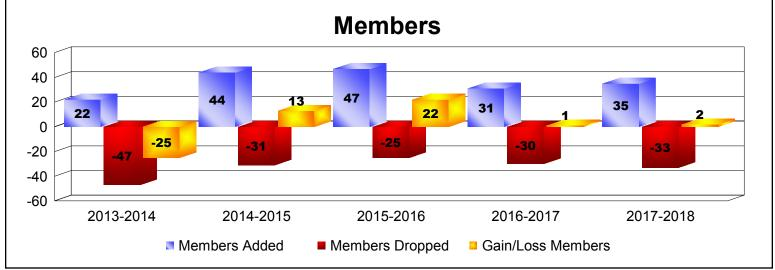


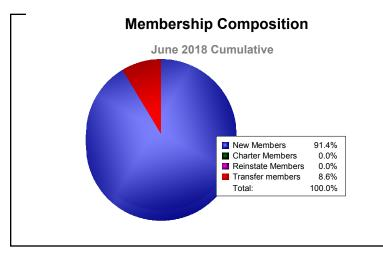
MBR0065 Page 5 of 6 8/27/2018 9:26:16AM

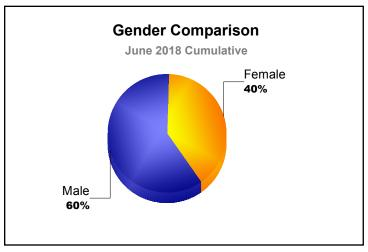
District 417 REUNION As of June 2018 Cumulative

Year	New Clubs	Dropped Clubs	Gain/ Loss Clubs	New Members	Charter Members	Reinstate Members	Transfer Members	Total Member Added	Total Members Dropped	Gain/ Loss Members
2013-2014	0	0	0	21	0	0	1	22	-47	-25
2014-2015	1	0	1	20	24	0	0	44	-31	13
2015-2016	1	0	1	26	21	0	0	47	-25	22
2016-2017	0	0	0	26	3	0	2	31	-30	1
2017-2018	0	0	0	32	0	0	3	35	-33	2
Average	0	0	0	25	10	0	1	36	-33	3









MBR0065 Page 6 of 6 8/27/2018 9:26:16AM